

SAN CARLOS

Playa El Palmar





The man the beach

YOU NEED A BIT MORE OF

Jungle in your /ife









RIVERMARO is a Country Houses project with 55 lots ranging from 600 m2 to 1,200 m2 located 4 minutes away from El Palmar Beach and only 1.5 hours from Panama City, situated in a premium area of San Carlos.

- Just 2 km away from El Palmar Beach
- · Close to restaurants and other points of interest
- Only 3 minutes from the Inter-American Highway
- Well-maintained access roads
- Opportunity to choose the design of your future home

PRE-SALE price starting from:

\$135,700

AMENITIES

- · Perimeter fencing with gated access
- Lots with views of the River, Mountains, and towards El Palmar
- Social area with swimming pool



Kauai Model



The images shown in this presentation are for illustrative purposes only; all graphical and textual information is subject to change without prior notice.

Dimensions and furniture are aproximate representations and do not constitute a contract or guarantee.

All rights reserved.





Kauai Model:

66.30 m2 closed area 17.90 m2 open area 84.20 m2 total excluding parking

- 2 bedrooms
- 1 full bathroom
- √ Terrace
- Parking area
- Kitchen
- Individual water tank
- Living room
- Concrete polished floor
- Basic gardening included

Optional:

- → Pool \$11,700
- ✓ Deck with Solid Teak \$15,700
- ✓ Covered Parking \$15,500

Price starting from \$135,700 on a 600 m2 lot.

Price starting from \$159,000 on a 1000 m2 lot.






AREA DE CONSTRUCCION

CASA (AREA CERRADA): 66.30M2 TERRAZA (ABIERTA): 17.90M2

TOTAL: 84.20M2


ESTACIONAMIENTO:
37.00M2 TECHADO
56.00M2 RODADURA ABIERTA / CAPA BASE
DECK PISCINA:
24.00M2 DECK
PISCINA:
15.40M2 DECK

Modelo O'AHU



The images shown in this presentation are for illustrative purposes only; all graphical and textual information is subject to change without prior notice.

Dimensions and furniture are aproximate representations and do not constitute a contract or guarantee. All rights reserved.



Modelo O´AHU

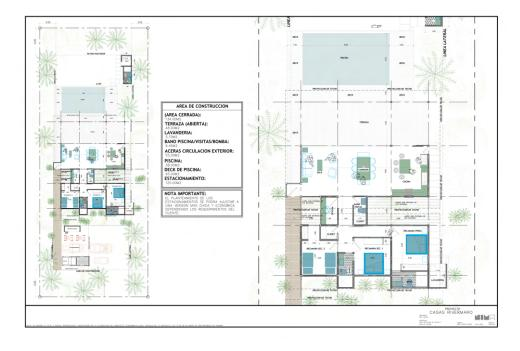


The images shown in this presentation are for illustrative purposes only; all graphical and textual information is subject to change without prior notice.

Dimensions and furniture are aproximate representations and do not constitute a contract or guarantee.

All rights reserved.





O'AHU Model

- ✓ Subtotal: 365 m2
- 235 m2 closed area
- 3 bedrooms with closets
- 2 1/2 bathrooms
- → Home office
- ✓ Laundry area/closet
- ✓ Exterior storage
- ✓ Individual water tank
- Polished concrete floors
- Parking area
- Basic gardening included

Optional

- ✓ Roofed Parking \$25,000
- ✓ Pool \$51,500
- ✓ Deck \$25,500

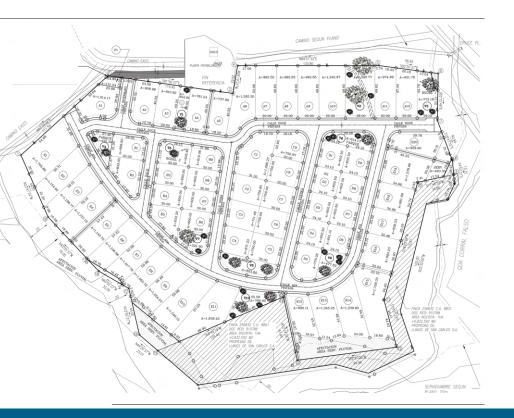


From:

\$241,000 on a 600 m2 lot \$273,000 on a 1,000 m2 lot



Prices subject to verification before starting construction.



WITH ONLY 55 NEIGHBORS IT'S POSSIBLE TO CREATE COMMUNITY!

- * With just 55 neighbors, it's possible to build a community.
- * From 600 to 1,200 m2
- * Project with condominium regulations





